RAINING FREEDOM

NOTHING SCREAMS LIBERTY QUITE LIKE TAKING A STAND BEHIND A BELT-FED 9MM AR

BY ANDY MASSIMILIAN • PHOTOS BY DENNY GIACOBE







 \rightarrow

The gun industry is mature, and new product launches are usually product line extensions in which minor upgrades or enhancements

are the only changes to an old-line firearm. They don't generate much excitement.

But a mature industry doesn't have to be stagnant, and despite sales cycles that get distorted by political considerations, innovation and quality drive gun sales longterm. New and exciting products surface, but at unpredictable times. And the FM-9 belt-fed 9mm upper receiver from Freedom Ordnance is one of those products.

LET FREEDOM RING

Freedom Ordnance was formed in 2015 to manufacture and market the FM-9, but the founding brothers are hardly newcomers. They each have 12 years of experience in firearms design and manufacturing, including inventing and patenting two distinctive adjustable gas operating systems for tactical shotguns. After they sold those patents, Michael and David Winge turned their attention to what many in the Class 3 firearms community have always wanted for an M16. Two prototypes and about eight months later, a first-generation FM-9 was born.

This past year, Michael offered *Tactical Life* a tour of Freedom Ordnance's plant near Evansville, Indiana, where the FM-9 and FX-9—an AR-platform rifle dedicated to Glock magazines—are made. I immediately accepted his offer and three weeks later was touring his modern, neat,



RAINING FREEDOM

fires from a closed bolt and feeds from a disintegrating link belt housed in a nylon bag under the gun. The reusable links are made of heat-treated steel, and the detachable ammunition bag holds 150 rounds. You can fill those links by hand, but buying the belt linker, which loads 15 at a time, is money well spent. One of the FM-9's best attributes is its preference for economically priced ball ammunition. Freedom Ordnance recommends (and my testing confirmed) that Winchester and Tula 115-grain FMJs shoot well- organized and reliably, but cast-lead and lower-powered well-lit building. Hardly loads should be avoided. the back-of-house garage The FM-9 mounts to the lower receiver shop you might expect from using the standard two pushpins, and a company less than three the only additional step required to get years old, Freedom Ordnance it ready is to insert a block into the looks like an operation with much magazine well, which holds the ejector. more manufacturing experience, The FM-9 functions on semi-auto and with new CNC machines and a select-fire lowers, though slight modquality-control process that follows ification might be needed to function each part and assembled unit. with drop-in auto sears. Though Freedom Ordnance's plant The FM-9's sturdy construction is is obviously modern and efficient, I also evident in its unloaded weight of 7 noticed a strong work ethic and propounds. Adding a complete lower Second-Amendment values throughout. receiver, a holographic sight and Michael's wife and father are involved in 150 rounds of ammunition makes production, and Michael test-fires every weapon before it leaves the plant. This company isn't afraid to be all American, and I felt welcome there. **UPPER DETAILS** The FM-9 works with mil-spec AR-15/ M16 lower receivers without any modification. The FM-9 is blowback operated, 70 TACTICAL LIFE 2018

-The receiver uses several inserts in high-wear areas made from heattreated 4140 chromemoly steel that has been nitrided for abrasion and corrosion resistance.

for a hefty package that almost necessitates a bipod or tripod mount.


Because the FM-9 is belt fed, loading and clearing won't be intuitive to people used to magazine-fed rifles, so be mindful to follow the instructions precisely or you could damage the unit. Fortunately, for those unfamiliar with belt-fed weapons, Freedom Ordnance's clearly written operator's manual and online videos provide must-have information and tips for new owners. Don't brush them off and go it alone without viewing them.


Freedom Ordnance makes two models of the FM-9: the Minimalist and the Elite. The latter is upgraded with a quad-rail forend and a quick-detach barrel mount. The company offers three barrel lengths for the Elite-6, 11 or 16.5 inches-making it work with rifles, SBRs and pistols with arm braces. Every barrel has 1-in-10-inchtwist rifling and 1/2x28-tpi threading at the muzzle, and A2-style flash suppressors are included. The barrel's quick-change mechanism is reminiscent of the M249 SAW's and works just as easily. To remove the barrel, press a lever on the trunnion, rotate the barrel a quarter-turn clockwise (using the carry handle to avoid a burn) and pull it forward.

The FM-9 is robustly made yet carries an industry-leading warranty on the lifetime of the product, not just the original owner. The receiver is thick walled and, along with the quad-rails and top cover, is made from hardcoat anodized 6061-T6 aluminum. The top cover and receiver also incorporate



+ The Elite variant of the FM-9 comes with a quad-rail handguard as well as a quick-change barrel mount. The author added a Rugged Obsidian suppressor and an EOTech XPS3-2 holographic weapon sight for testing.





numerous steel inserts in high-wear areas, including the pawl, feed tray, bolt travel slot and cam arm assembly, which transmits energy from the moving bolt to advancing the belt with each cycle of the weapon. Each of these steel parts, as well as the bolt and trunnion, are made from heat-treated 4140 chromemoly steel that has been nitrided for abrasion and corrosion resistance. They are attached with hex-head screws, not rivets or press fits, allowing for easy replacement. The barrel is also nitrided, which explains how one of the company's test barrels still has serviceable rifling after firing 5,000 rounds over several full-auto sessions.

USEFUL ADDITIONS

Of course, I couldn't leave well enough alone and had to add some accessories before testing the FM-9 on the range. Here's what I added.

KNS Precision Gen 2 Spade Grip: This KNS grip changes the

shoulder-fired AR-15/M16 to a tripod- or bipod-mounted weapon. With the spade

SPEC BOX	
FREEDOM ORDNANCE FM-9 ELITE UPPER	E

CALIDER	9111111
BARREL:	16.5 inches
OA LENGTH:	26.5 inches
WEIGHT:	7 pounds (empty)
STOCK:	N/A
SIGHTS:	None
ACTION:	Select-fire or semi-auto
FINISH:	Matte black
CAPACITY:	150
MSRP:	\$1,895


grip and a butterfly paddle-style trigger attached, the AR looks more like a Browning M2. Installing the spade grip is simple and does not require gunsmithing, and the rifle easily switches back to its shoulder-fired configuration later if needed. (knsprecisioninc.com)

Firestorm Works Tripod: Because the spade grip necessitates firing from a support, I attached the new Firestorm Works Tripod. Sturdy and well made, this tripod comes in a military-style shoulder bag for easy field carry. It attaches to the FM-9's forward Picatinny rail and uses a large pull pin to secure it, making mounting and removal of the rifle quick and easy.

The Firestorm is made for shooting from a standing position rather than prone or from a foxhole, as with the Browning 1919 machine gun tripod. Gun height is adjustable by turning a wing nut that raises or lowers the threaded

center pole, and muzzle elevation and declination come from pivoting the gun on its mount. Using a custom attachment that Firestorm designed and made for this article, the FM-9's muzzle attitude can be adjusted precisely for traversing fire by turning a large nut that extends or contracts a bar that connects the AR receiver's forward takedown pin to the tripod. (firestormworks.com)

Rugged Obsidian: Why have a belt-fed gun without a belt-fed-rated suppressor? Rugged makes several suppressors that come with the company's signature guarantee of being durable enough to withstand the sustained fire of a belt-fed full-auto. The multi-caliber Obsidian is for typical pistol cartridges and subsonic 300 BLK ammo. It is also configurable into short and long lengths, and uses hardened 17-4 stainless baffles to hold up during sustained fire. Though the Obsidian has a .45-inch bore, it can be used on a 9mm, and Rugged's 9mm end cap might lend slightly better sound reduction than the .45-caliber cap it comes with. (ruggedsuppressors.com)



"THE BARREL IS ALSO NITRIDED, WHICH EXPLAINS HOW ONE OF THE COMPANY'S TEST BARRELS STILL HAS SERVICEABLE RIFLING AFTER FIRING 5,000 ROUNDS OVER SEVERAL FULL-AUTO SESSIONS."







the TLR-2HL off the bottom rail near the muzzle and attached a remote pressure switch to the left side of the spade grip. I have used a similar Streamlight and like the easy mounting mechanism, the rocker switch for momentary or constant-on modes, and the toggle that activates the light, laser or both. It also has a low 60-lumen setting and can be programmed to strobe. As you can see, that's a lot of features in a package this small. (streamlight.com)

EOTech XPS3-2: The XPS3-2 is my go-to holographic sight, and it offers a wide field of vision and a unique reticle with two 2-MOA center dots stacked for different holds when mounted on a 5.56mm NATO rifle. I also like it because it doesn't take up much space on the top rail and has proven water resistant in every rainstorm I put my EOTech unit through. (eotechinc.com)

TBR Brass Catcher: Capturing your brass and reusable links is a time saver, and Tactical Brass Recovery (TBR) makes models for ARs, subguns and beltfeds. Designed for full-auto fire, the TBR brass catcher is far better than any other I have used. It captures the brass without

being noisy like the old plastic-drum designs and keeps it from reflecting back into the ejection port.

The catcher for the FM-9 mounts to the right-side rail with a throw lever for quick mounting, and it's hinged so you can swing the recovery bag into place for use or out of the way for accessing the ejection port. The catcher's anodized aluminum cover has multiple holes that do not contain or redirect firing gases and allow visual inspection of the ejection port. Brass and links are emptied from the bottom of the canvas collector bag with a zipper. (tacticalbrassrecovery.com)

UNLEASHING THE BEAST

I tested a 16.5-inch-barreled FM-9 for accuracy by shooting at 50-yard targets from a benchrest using a GG&G bipod and sandbags. As I mentioned, I used economically priced ball ammo, and the best group came with Winchester's 147grain WinClean BEB ammo, measuring just 1.13 inches. This particular ammo has proven accurate and reliable in almost every carbine I tested this past year. Shooting sub-1-inch groups at 50 yards in some rifles, this load easily outperforms

any round in its price range. Its lead-free primer and enclosed base also keeps lead from accumulating in muzzle brakes and suppressor blast chambers.

Empty brass and links ejected from the right side of the receiver, landing a few feet away or, when I used the TBR brass catcher, were 100-percent captured. The only problem I encountered was a loose fit between the FM-9 and the lower receiver I used, which was annoying but partially corrected with a rubber receiver wedge.

I tested the FM-9's reliability in semiand full-auto modes. Because belt-fed arms require more energy to cycle the action than mag-fed models, the FM-9 performs best with hotter rounds. I found that Tula, Winchester and Independence round-nose FMJs were reliable in the FM-9, with zero stoppages even when firing bursts in full-auto. I experienced two stoppages while shooting the WinClean ammo in semi-auto, but its flat-nose bullet did not feed reliably in full-auto. The Remington 115-grain FMJs did not cycle the action about 20 percent of the time, and 115-grain plated reloads from U.S. Cartridge Co. and Freedom Munitions'





PERFORMANCE FREEDOM ORDNANCE FM-9 ELITE UPPER

LOAD	VELOCITY	ACCURACY	
•	_	AVERAGE	BEST
Independence 115 FMJ	1,279	3.47	3.00
Winchester 115 FMJ	1,366	2.24	1.38
Winchester 147 WinClean BEB	1,175	1.79	1.13

Bullet weight measured in grains, velocity in fps by chronograph and accuracy in inches for five 5-shot groups at 50 yards.

165-grain HUSH were completely noncyclical, though these loads work well in my magazine-fed 9mms, and the HUSH is a specialty low-velocity load. As you can see, Freedom Ordnance has done its homework in recommending ball ammo for the FM-9 upper. Stick to those loads like the Tula, Winchester and Independence round-nose FMJs for your own range sessions.

No difference in reliability or any significant change in point of impact was noticed at 50 yards while firing in suppressed mode with the Rugged Obsidian installed. With the 16.5-inch barrel and firing the WinClean ammo, the Obsidian is quite effective.

WORTH THE PRICE

The FM-9 is unique, with tremendous appeal for commercial shooting ranges and gun enthusiasts who thought they had everything worth owning. This upper works well with reasonably priced ammo,



and the Elite model's quick-change barrel increases its versatility for owners of full-autos and SBRs. I can envision an M16 with an FM-9 mounted on an ATV to take on the ultimate jungle target course or set up on your "rural" back porch with steel targets arrayed across a field.

But even for less imaginative uses on a semi-auto lower, the FM-9 performs well and is accurate with the ammunition it likes. Besides, it's an outstanding piece to display in your den and gun room when decked out with your favorite accessories. For more information, visit freedomordnance.com. To

74 TACTICAL LIFE **05.06.**2018 TACTICAL LIFE **05.06.**2018 **77 75** tactical-life.com tactical-life.com